

Product Guide

Sensors and Measuring Systems



More Precision



- Wide range of powerful and flexible products which are easy to integrate
- Consultation, development and production from a single source
- Hand in hand with our customers we create quality and solution competence in series & OEM
- Profound knowledge of industries & applications in automation, machine building and machine design

As a technology leader of precision sensors, Micro-Epsilon pursues the need to develop high precision sensors, measurement devices and systems. This need is the drive for continuous high performance in measurement technology. As well as sensors for displacement, distance, position, color and temperature, we also focus on 3D sensors.

Continuous development efforts, extensive know-how and a wide cooperation network enable us to develop high precision sensors. Further development of measuring techniques and technical innovations is our basis for the creation of sensor products that provide our customers with significant added value.

Contents

| Sensors for displacement, distance, length and position | Page |
|--|---------|
| Laser triangulation sensors | 6 - 7 |
| Confocal sensors for measuring displacement and thickness | 8 - 9 |
| White light interferometer for displacement and thickness measurements | 10 - 11 |
| Laser gauges and distance sensors | 12 - 13 |
| Capacitive displacement sensors | 14 - 15 |
| Eddy current displacement sensors | 16 - 17 |
| Inductive displacement sensors | 18 - 19 |
| Magneto-inductive distance sensors | 20 - 21 |
| Draw-wire displacement sensors | 22 - 23 |

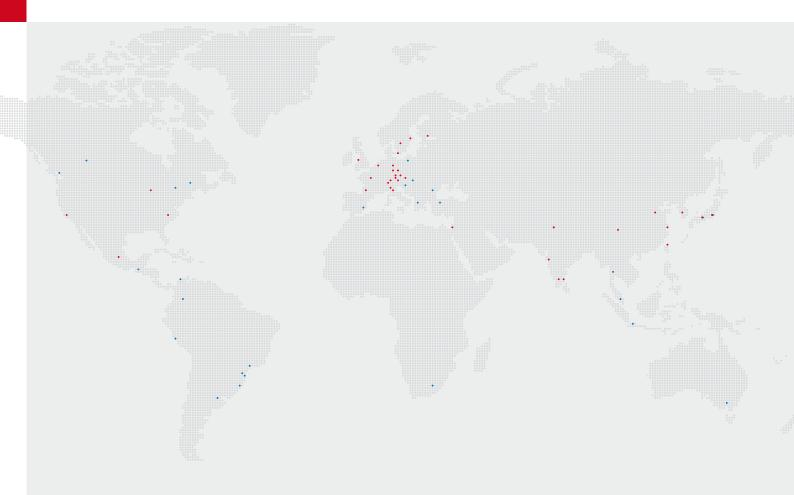
| 2D/3D sensor systems for dimensional measurement | |
|--|---------|
| Laser profile sensors | 24 - 25 |
| Optical micrometers & fiber optic sensors | 26 - 27 |
| 3D Measurement & surface inspection | 28 - 29 |

| Color sensors for surfaces and self-luminous objects | Page |
|---|---------|
| Color sensors, color measuring system & LED Analyzers | 30 - 31 |

| Infrared temperature measurement | Page |
|----------------------------------|---------|
| IR temperature sensors | 32 - 33 |
| Thermal imaging cameras | 34 - 35 |

| Application-specific solutions | Page |
|--------------------------------|---------|
| Special sensors & OEM sensors | 36 - 37 |
| Measuring & inspection systems | 38 - 39 |

More Precision



Sensors and measurement devices from Micro-Epsilon are used in numerous industries. Whether it is for quality assurance, applications in maintenance, process and machine monitoring, automation or R&D - sensors make a vital contribution to the improvement of products and processes. From global major groups to medium-sized companies and engineering service providers - sensors and solutions from Micro-Epsilon ensure reliable measurement results with the highest precision all over the world. From machine building and automated production lines in the food industry, to integrated OEM solutions - almost all industries benefit from sensor technologies.

Micro-Epsilon has the experience and the required resources to provide solutions starting from the basic idea through to series production, all from one source – and at a convincing price/performance ratio. A team of specialist development and application engineers implements concepts and designs according to customer-specific requirements. All project members are involved in development, prototype construction and series production.



Laser triangulation sensors


for precise displacement distance measurements



optoNCDT sensors are designed for both measurement tasks in factory automation and integration into machines and systems. Despite their very compact dimensions, these robust laser sensors have a fully integrated controller. As a result, simple installation and wiring is possible in confined installation spaces or on a robot. Their high performance enables the sensors to provide precise measurement results at a high measuring rate.



Dimension control of turned parts



High resolution inspection in assembly processes



Distance control with laser welding



optoNCDT 1220/1320

Compact laser triangulation sensor for high speed, precision measurements

| Measuring ranges (mm) | 10 25 50 100 |
|-----------------------|--------------------|
| Linearity | ≤ ±0.1% FSO |
| Repeatability | from 1 μ m |
| Measuring rate | 2 kHz 4 kHz |



optoNCDT 1420/1420 CL1

Smart laser triangulation displacement sensor for fast and precise measurements

| Measuring ranges (mm) | 10 25 50 100 200 500 |
|-----------------------|-----------------------------------|
| Linearity | ≤ ±0.08% FSO |
| Repeatability | from 0.5 μ m |
| Measuring rate | 8 kHz |



optoNCDT 1900

Innovative laser sensor for advanced automation

| Measuring ranges (mm) | 2 10 25 50 100 200 500 |
|-----------------------|---------------------------------------|
| Linearity | < ±0.02 % FSO |
| Repeatability | from 0.1 μm |
| Measuring rate | 10 kHz |

Now with integrated EtherCAT, EtherNet/IP and PROFINET interfaces



optoNCDT 1750-DR

Universal sensor with integrated controller for industrial applications

| Measuring ranges (mm) | 2 10 20 |
|-----------------------|--------------|
| Linearity | ≤ ±0.08% FSO |
| Repeatability | from 0.1 μm |
| Measuring rate | 7.5 kHz |



optoNCDT 1750BL/2300BL/2300-2DR

Laser sensor with Blue Laser Technology for metals and organic materials

| Measuring ranges (mm) | 2 5 20 50 200 500 750 1000 |
|-----------------------|---|
| Linearity | ≤ ±0.03% FSO |
| Resolution | 0.0015 % FSO |
| Measuring rate | up to 49 kHz |



optoNCDT 2300

Highly dynamic laser sensor in the 50 kHz class

| Measuring ranges (mm) | 2 5 10 20 50 100 200 300 |
|-----------------------|---|
| Linearity | ≤ ±0.02% FSO |
| Resolution | 0.0015 % FSO |
| Measuring rate | 49 kHz |



optoNCDT 1420LL / 1900LL / 2300LL

Laser sensors for shiny metallic and structured surfaces

| Measuring ranges (mm) | 2 10 20 25 50 |
|-----------------------|-----------------------|
| Linearity | ≤ ±0.02% FSO |
| Resolution | 0.0015 % FSO |
| Measuring rate | up to 49 kHz |



optoNCDT 1710/1750/1760/2310

Long-range sensors for large distances

| Measuring ranges (mm) | 10 20 40 50 500 750 1000 |
|-----------------------|---|
| Linearity | ≤ ±0.03% FSO |
| Resolution | 0.005 % FSO |
| Measuring rate | up to 49 kHz |



thicknessSENSOR

Sensor for non-contact thickness measurements of strip and plate materials


| Measuring ranges (mm) | 10 25 |
|-----------------------|-------------|
| Linearity | ±0.01 % FSO |
| Measuring rate | 4 kHz |
| Measuring widths (mm) | 200 400 |

Confocal chromatic sensors

for high precision displacement & thickness measurements




The confocalDT product range stands for the highest precision and dynamics in confocal chromatic measurement technology. The measuring system includes the worldwide fastest controller currently available, which in combination with the sensors enables high precision measurement results in displacement and distance measurement tasks, as well as thickness measurement of transparent objects. A large number of sensors and different interfaces can be used in versatile measurement tasks, e.g., in the semiconductor industry, glass industry, medical engineering and machine building.



Roughness measurement and geometry inspection in coordinate measuring machines



Displacement and distance measurement in 3D printing



Wall thickness of medical glass containers



confocalDT 2421/2422

Single and dual-channel controller with integrated light source for industrial applications and measuring rates up 6.5 kHz

confocalDT 2465/2466

Light-intensive controller for high measuring rates up to 30 kHz



confocalDT 2411

Compact controller for series applications Measuring rate up to 8 kHz





confocalDT 2410/2415

Compact sensors with integrated controller

| Measuring ranges (mm) | 1 3 6 10 | |
|-----------------------|--------------------|--|
| Linearity | up to ±0,025 % FSO | |
| Measuring rate | up to 25 kHz | |



IFS2402

Miniature sensors (gradient index lens) for the inspection of smallest inner bodies

| Measuring ranges (mm) 0.4 1. | 5 2.5 3.5 |
|--------------------------------|---------------|
|--------------------------------|---------------|

available with axial / radial beam path



IFS2403

Confocal hybrid sensors with narrow gradient index lens and relay lens

| Measuring ranges (mm) | 0.4 1.5 4 10 |
|--------------------------|--------------------|
| Resolution | 0.0015 % FSO |

available with axial / radial beam path



IFS2404

Confocal chromatic sensors for high precision applications in restricted spaces

| Measuring ranges (mm) | 2 |
|-----------------------|------|
| Resolution (µm) | 0.04 |
| | |

available with axial / radial beam path



IFS2405

Standard sensors for precise distance and thickness measurements

| Measuring ranges | 0.0 1 0 6 10 00 00 |
|------------------|--------------------------------|
| (mm) | 0.3 1 3 6 10 28 30 |

Large offset distance and tilt angle



IFS2406

Confocal chromatic compact sensors for displacement & thickness measurements

available with axial / radial beam path



IFS2407

Confocal sensors for precise displacement, thickness & roughness measurements

| Measuring ranges (mm) | 0.1 0.3 0.8 1.5 3 |
|-----------------------|---------------------------|
| Small measurement | spot and large tilt angle |

available with axial / radial beam path

High-precision white light interferometer


for non-contact distance and thickness measurements

interferoMETER

- Absolute distance measurement and multi-peak distance measurement
- Distance-independent thickness measurement
 & multi-layer thickness measurement
- Best-in-Class: resolution < 30 picometers and outstanding linearity
- High signal stability due to new evaluation algorithms and active temperature compensation
- Simple parameter set up via web interface
- Numerous interfaces, also for bus connection



The innovative white light interferometers from Micro-Epsilon set a benchmark in high-precision distance and thickness measurements. These sensors enable stable measurement results with sub-nanometer resolution offering a comparatively large measuring range and offset distance. The interferometers are available in 3 series: the IMS5400-DS for high-precision industrial distance measurements, the IMS5400-TH for accurate thickness measurements and the vacuum-suitable IMS5600-DS for distance measurements with picometer resolution.



Inspection of wafer tilt angle



Inspecting the axial runout of hard drives



Thickness measurement of flat glass



interferoMETER 5400-DS

White light interferometer for absolute distance measurement with nanometer accuracy

| Measuring range | 2.1 mm |
|---|-------------|
| Linearity | < ±50 nm |
| Resolution | < 1 nm |
| Measuring rate | up to 6 kHz |
| Multi-peak distance measurement (thickness calculation) | |



interferoMETER 5400-TH

White light interferometer for stable thickness measurement with submicron accuracy

| Working distance | 45 mm ±3.5 mm 70 mm ±2.1 mm | |
|----------------------------------|--------------------------------|--|
| Linearity | < ±100 nm | |
| Resolution | < 1 nm | |
| Measuring rate | up to 6 kHz | |
| Multi-peak thickness measurement | | |



interferoMETER 5600-DS

White light interferometer for absolute distance measurement with subnanometer accuracy

| Measuring range | 2.1 mm | |
|---|-------------|--|
| Linearity | < ±10 nm | |
| Resolution | < 30 pm | |
| Measuring rate | up to 6 kHz | |
| Multi-peak distance measurement (thickness calculation) | | |



interferoMETER 5420


Interferometer for high-precision wafer thickness measurement

- Resolution up to 1 nm
- Light spot diameter of just 20 μm
- Measurement of undoped and doped wafers $(p+/p++, 5 \Omega:cm)$
- Intuitive operation via web interface
- Single and multi-layer thickness measurements

Analog RS422 Ethernet







Absolute measurement of step profiles

Unlike interferometers based on relative measurements, the IMS-DS also enables the measurement of step profiles. Thanks to the absolute measurement, the scanning is performed with high signal stability and precision. When measuring on moving objects, the differences in height of heels, steps and depressions can thus be reliably detected.



Thickness measurement of plastic films

Integration in industrial environments

Robust sensors and a controller enclosed in metal make the interferometer ideal for integration into production lines and machines. These compact sensors are extremely space-saving and can also be integrated in confined spaces. The controller is installed in the control cabinet via DIN rail mounting and provides very stable measurement results due to active temperature compensation and passive cooling.

Laser distance sensors

for the precise measurement of large distances

optoNCDT ILR


- Precise measurement of displacement, distance
 & position on different surfaces
- Very large measuring range
- High repeatability
- Fast response time
- Excellent price/performance ratio
- Open interfaces



Optoelectronic optoNCDT ILR sensors are designed for non-contact distance and displacement measurements with large measuring ranges. Depending on the application and the required measuring range, the sensors detect diffuse reflecting surfaces or special reflector plates. Thanks to their robust design, optoNCDT ILR sensors are suitable for measurement tasks indoors and also outdoors.



Position detection for robots



Diameter monitoring on seamless rolled rings



Acquisition of coil diameters



optoNCDT ILR 1030/LC1 and 1031/LC1

Compact laser distance sensors

| Measuring range | no reflector 0.2 - 15 m with reflector 0.2 - 50 m |
|-----------------|--|
| Linearity | ±25 mm |
| Repeatability | < 5 mm |
| Response time | 10 ms |



optoNCDT ILR1171-125

Fast sensors for outdoor applications

| | 11 |
|-----------------|--|
| Measuring range | no reflector 125 m with reflector 270 m |
| Linearity | < ±60 mm |
| Repeatability | < 25 mm |
| Measuring rate | up to 40 kHz |

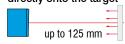


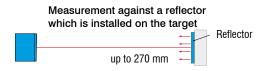
optoNCDT ILR 2250

Compact laser distance sensors

| Measuring range | 0.5 - 150 m |
|-----------------|-------------|
| Linearity | ±1 mm |
| Repeatability | < 300 μm |
| Measuring rate | 20 Hz |

Measurement is performed directly onto the target





| | ILR | 1030 | 1031 | 1171 | 2250 |
|--------------------------------|-------|------|------|------|------|
| Measuring range in | 8 m | • | | | |
| | 15 m | • | | | |
| gauging mode | 50 m | | | | |
| (without reflector) | 100 m | | | | • |
| | 125 m | | | • | |
| Measuring range with reflector | 50 m | | • | | |
| | 150 m | | | | • |
| | 270 m | | | • | |



optoNCDT ILR sensors are particularly suitable for filling level measurement, safety applications, height measurement of lifting systems, overhead conveyors, crane systems and for positioning lifts.

Capacitive sensors


for non-contact displacement & distance measurements



Capacitive sensors are designed for non-contact displacement and distance measurements with the highest precision and are used for measurement tasks in the laboratory as well as in industrial applications. Their special sensor design, triaxial sensor cables and innovative controller technology result in a perfectly matched measuring system. For this reason, capacitive sensors from Micro-Epsilon stand for the highest precision and signal stability. Even in industrial applications, capacitive sensors achieve resolutions in the submicrometer range.



Measuring the bearing gap in roll drives



Positioning of precision stages



Checking the tilt angle of lens carriers



capaNCDT 6110

Compact single-channel system

| Measuring ranges (mm) | 0.05 0.2 0.5 0.8 1 2 3 5 10 |
|-----------------------|--|
| Linearity | ≤ ±0.05 % FSO |
| Resolution | 0.01 % FSO |
| Frequency response | up to 20 kHz (-3dB) |



capaNCDT 61x0/IP

Measuring system for industrial applications

| Measuring ranges (mm) | 0.5 1 1.25 2 3 4 6 |
|-----------------------|-----------------------------------|
| Linearity | ≤ ±0.1 % FSO |
| Resolution | 0.01 % FSO |
| Frequency response | 1 kHz (-3dB) |



capaNCDT 6200

Modular multi-channel system

| Measuring ranges (mm) | 0.05 0.2 0.5 0.8 1 2 3 5 10 |
|-----------------------|--|
| Linearity | ≤ ±0.025 % FSO |
| Resolution | 0.0005 % FSO |
| Frequency response | up to 20 kHz (-3dB) |



capaNCDT 6500

Modular multi-channel system

| Measuring ranges (mm) | 0.05 0.2 0.5 0.8 1 2 3 5 10 |
|-----------------------|--|
| Linearity | ≤ ±0.025 % FSO |
| Resolution | 0.000075 % FSO |
| Frequency response | 8.5 kHz (-3dB) |



capaNCDT 61x4

Active sensor system, ideal for long signal transmission paths up to 15 m

Sensor cable for use on drag chains and robots

Easy integration due to flexible cable routing Robust sensor design



capaNCDT DTV

Measuring the Disc Thickness Variation of brake discs

Multi-channel controller for multi-track thickness measurements

High dynamics up to 20 kHz

Robust sensor design for long-life operation

Comprehensive software package for ease of use and real-time evaluation of measurement results

Analog interfaces, Ethernet, EtherCAT



Capacitive measuring system for high temperature application

| Measuring ranges (mm) | 1 2 5 10 |
|-----------------------|------------------|
| Linearity | from 0,5 μm |
| Resolution | up to 0,01 % FSO |
| Frequency response | up to 1 kHz |
| Wide temperature ran | ge: -50 +800 °C |

Adaption of sensors to OEM serial applications

- Shape & size
- Sensor material
- Cable
- Vacuum suitability
- Cryogenic or high temperatures
- Integrated controller with sensor for OEM design

Other capacitive sensors for special measurement tasks on page 37



Inductive sensors (eddy current)

for high precision displacement & distance measurements

eddyNCDT

- Non-contact and wear-free
- High resolution and linearity
- Stable measurement signals
- High dynamics
- Excellent temperature range and temperature stability
- For industrial applications
- Numerous interfaces, also for fieldbus connection



For many years, Micro-Epsilon has been a pioneer in displacement measurement using eddy current technology. eddyNCDT displacement sensors are designed for non-contact measurement of displacement, distance, position, oscillation, vibrations etc. Considered as extremely robust and precise, eddy current sensors from Micro-Epsilon are preferably used in industrial environments. eddyNCDT sensors are based on the eddy current principle and are used for measurements on metallic targets. They enable non-contact and wear-free measurements without exerting any forces onto the measuring object. The insensitivity to, e.g., oil, dirt, water or electromagnetic interference fields makes eddyNCDT sensors ideal for measurement tasks in which precise measurements are required despite harsh industrial environments.

Extreme temperature stability

Eddy current sensors from Micro-Epsilon can be used in a wide temperature range, some models from -50 $^{\circ}$ C to +350 $^{\circ}$ C. Their wide temperature range and insensitivity to dirt or dust enable a variety of applications in industrial environments. Active temperature compensation ensures the highest signal stability with fluctuating ambient temperatures.



Measuring the radial runout of clutch discs



Measuring the spindle runout



Monitoring the oil gap of drive shafts



eddyNCDT 3001

Compact eddy current sensor with integrated controller

| Measuring ranges (mm) | 2 4 6 8 |
|-----------------------|---------------|
| Linearity | < ±0.7 % FSO |
| Resolution | 0.1 % FSO |
| Frequency response | 5 kHz |



eddyNCDT 3005

Miniature eddy current measuring system ideal for integration into plant and machinery

| Measuring ranges (mm) | 1 2 3 6 |
|-----------------------|---------------|
| Linearity | < ±0.25 % FSO |
| Resolution | 0.05 % FSO |
| Frequency response | 5 kHz (-3dB) |



eddyNCDT 3060/3070

A new performance class in inductive displacement measurements


| Measuring ranges (mm) | 0.4 0.8 1 2 3 4 6 8 |
|--------------------------|--------------------------------------|
| Linearity | < ±0.1 % FSO |
| Resolution | 0.002 % FSO |
| Frequency response | 20 kHz (-3dB) |



eddyNCDT 3300

High precision eddy current system for industrial applications

| | · - |
|-----------------------|--|
| Measuring ranges (mm) | 0.4 0.8 1 2 3 4 6 8 15 22 40 80 |
| Linearity | < ±0.2 % FSO |
| Resolution | 0.005 % FSO |
| Frequency response | 100 kHz (-3dB) |
| Standard and miniatu | re sensors |



Largest sensor range worldwide

Our long-term technology leadership in the field of eddy current sensor technology is reflected by the range of products - more than 400 sensors are available in different designs for different applications. The range includes miniature sensors which achieve high precision measurement results with the smallest possible dimensions.

For special requirements that are not met by standard models, the standard sensors can be modified accordingly. Cost-effective implementation can already be achieved with medium-sized quantities. For special applications where large quantities are required, Micro-Epsilon develops sensors that are precisely tailored to the customer's requirements.

Adaption of sensors for small and large series

- Shape & size
- Sensor material
- Cable
- Connector
- Vacuum suitability
- Sensor with integrated controller



Other eddy current sensors for special measurement tasks on page 37

Linear inductive displacement sensors

for industrial measurement tasks

induSENSOR

- More than 250 different models with measuring ranges from 1 to 630 mm
- Integrated or separate controller
- High accuracy
- Extreme stability and durability
- Different designs with plunger, tube or measuring ring
- Analog output, digital interfaces and fieldbus connection
- Ideal for customer-specific designs and serial applications




For decades, Micro-Epsilon has been renowned for its inductive displacement sensors and gauges and has extended the range of proven measurement techniques such as, e.g., LVDT by further innovative developments. induSENSOR displacement sensors from Micro-Epsilon are used extensively in applications for automated processes, quality assurance, test rigs, hydraulics, pneumatic cylinders, and building monitoring. Typical measurement tasks require a long service life and reliability.

The induSENSOR models stand out due to their robustness and reliability under harsh conditions. As they provide high signal quality, temperature stability, resistance to shocks and vibrations as well as insensitivity to dirt and humidity, these sensors are the preferred choice for industrial measurement tasks.

induSENSOR systems are universally applicable and have been tried and tested in various industries. When several measuring points are required, the 2-channel controllers or multichannel systems are used that are equipped with digital interfaces and, in addition, enable integration into fieldbus environments.



Stress and bending tests for material experiments



Checking the offset of gears



Lift height measurement in pneumatic cylinders



induSENSOR LVDT series

Gauging sensor with external controller

| Measuring ranges (mm) | ±1 3 5 10 |
|-----------------------|---------------------|
| Linearity | ±0.3 % FSO |
| Frequency response | 300 Hz (-3dB) |
| Target | Plunger with spring |



induSENSOR LVDT series

Displacement sensors with external controller

| Measuring ranges (mm) | ±1 3 5 10 15 25 |
|-----------------------|---------------------------|
| Linearity | ±0.15 % FSO |
| Frequency response | 300 Hz (-3dB) |
| Target | Plunger |



induSENSOR LDR series

Linear displacement sensors with external controller for high temperatures up to 160 °C

| Measuring ranges (mm) | 10 25 50 |
|--------------------------|---------------|
| Linearity | ±0.30 % FSO |
| Frequency response | 300 Hz (-3dB) |
| Target | Plunger |



induSENSOR EDS series

Displacement sensors with integral controller

| Measuring ranges (mm) | 75 100 160 200 250 300 370 400 500 630 |
|-----------------------|---|
| Linearity | ±0.3 % FSO |
| Resolution | 0.05 % FSO |
| Frequency response | 150 Hz (-3dB) |
| Target | Measuring tube |
| Pressure resistance | 450 bar |



Miniature sensor controller for inductive displacement sensors

The MSC controllers are designed to be operated with LVDT and LDR measuring gauges and displacement sensors. Due to the robust and compact aluminum housing, the controllers are ideal for industrial measurement tasks. A wide variety of compatible, inductive displacement sensors and gauges combined with an optimized price/performance ratio opens up numerous fields of applications in automation technology and machine building.

For special requirements that are not met by standard models, the standard sensors can be modified accordingly. Cost-effective implementation can already be achieved with medium-sized quantities. For special applications where large quantities are required, Micro-Epsilon develops sensors that are precisely tailored to the customer's requirements.

Adapted to ambient conditions

Depending on the location of use, environment, and application, different influences prevail to which the sensors are adapted.

- Ambient temperature
- Pressure
- Interference fields
- Dirt, dust, and moisture
- Vibration, shock
- Seawater, IP69K



Magneto-inductive distance sensors

for industrial measurement tasks



mainSENSOR distance sensors use an innovative measuring principle, which combines the advantages of both inductive and magnetic sensors. Measuring the distance to a magnet which is attached to the measuring object, the sensor outputs a continuous, linear output signal. By using magnets of different strengths, measuring ranges between 20 mm and 55 mm can be achieved. In order to adapt the measuring range, you only have to change the magnet.

Magneto-inductive sensors are frequently used as an alternative to inductive sensors and proximity sensors in process automation, the packaging industry and in machine monitoring. Their sensor design brings numerous application possibilities, especially for OEM series applications. The sensor is available as simple PCB, in a plastic housing or in housings made from stainless steel, which are resistant to many chemicals as well as oil or dirt.



Load measurement in washing machines



Foreign body detection in blister packs



Valve lift measurement in the food industry



MDS-45-M18-SA

| Measuring range | 20 - 55 mm* |
|---------------------|-----------------------|
| Output | 2 - 10 V |
| Linearity | < ±3 % FSO |
| Resolution | 0.05 % FSO |
| Pressure resistance | up to 400 bar (front) |
| Frequency response | 3 kHz (-3dB) |



MDS-45-M12

| Measuring range | 20 - 55 mm* |
|----------------------|----------------|
| Output | 2 - 10 V |
| Linearity | < ±3 % FSO |
| Resolution | 0.05 % FSO |
| Axial cable output o | r connector |
| Frequency response | e 3 kHz (-3dB) |



MDS-45-M30-SA

| Measuring range | 20 - 55 mm* |
|---------------------|---------------------|
| Output | 2 - 10V / 4 - 20 mA |
| Linearity | < ±3 % FSO |
| Resolution | 0.05 % FSO |
| Pressure resistance | 50 bar (front) |
| Frequency response | 1 kHz (-3dB) |



MDS-35-M12-HT

| Measuring range | 20 - 55 mm* | |
|---------------------------------|-------------------------|--|
| Output | 2 V ±0.4 V 9.6 V ±0.4 V | |
| Linearity | < ±5 % FSO | |
| Resolution | < 0.05 % FSO | |
| Axial cable output or connector | | |
| Frequency response | 5 kHz (-3dB) | |
| Temperature range | up to 120 °C | |



MDS-40-MK

| Measuring range | approx. 40 mm* |
|------------------|---|
| Output | different kinds |
| Linearity | < ±3 < ±5 % FSO |
| Resolution | 0.05 % FSO |
| Number of pieces | from 1 or 10 pcs. / freely configurable from 200 pcs. |



MDS-40-LP

| N.4 | |
|------------------|--------------------------|
| Measuring range | approx. 40 mm* |
| Output | square |
| | |
| Linearity | < ±9 % FSO |
| | |
| Resolution | 0.05 % FSO |
| | |
| Number of pieces | 2,000 or 5,000 pcs./year |
| | * |

*depends on the magnet











Accessories

Measuring ranges of magnets: 20 mm, 27 mm, 35 mm, 45 mm, 55 mm Power and output cables with M8x1 connector in different types

Flexible sensor design for OEM applications

Due to the flexible sensor design and the significant advantages of this physical measuring principle, various possibilities are available for adjusting the sensor to specific high volume applications. In OEM projects, the requirements of certain applications can be met at a very competitive price level.

- Improved dynamics
- Different shapes and materials for the housing
- Various output signals
- Special features such as pressure resistance, integrated cables, etc.



Draw-wire sensors

for displacement, position and length



Draw-wire sensors from Micro-Epsilon enable the measurement of long displacements with a small sensor size. Draw-wire displacement sensors measure the linear movement of a component using a wire made from highly flexible stainless steel strands, which is wound onto a drum by means of a long-life spring motor. The wire is attached directly to the measuring object and can also be guided over deflection pulleys to reach installation spaces that are difficult to access. The winding drum is axially coupled with a multi-turn potentiometer, an incremental encoder, or an absolute encoder.

Different sensor designs range from easy low-cost models to extremely robust designs for industrial applications. wireSENSOR models stand out due to their optimized ratio between measuring range and size, easy installation and handling. Their robust sensor design enables reliable measurements even in challenging ambient conditions.



Synchronization monitoring with draw-wire sensors in telescopic platforms



Measuring the deformation of rotor blades for wind turbines



Measuring the lift height in forklift trucks



wireSENSOR

MK30/MK46/MK77/MK60/MK88/MK120

OEM miniature sensors with plastic housing

| Measuring ranges (mm) | 50 150 250 500 750 1000 1250 1500 2100 2300 2400 3000 3500 5000 7500 |
|--------------------------|---|
| Analog outputs | Potentiometer, voltage, current |
| Digital output | Encoder |



wireSENSOR MT

Miniature draw-wire sensors with aluminum housing

| Measuring ranges (mm) | 40 80 130 |
|-----------------------|---------------|
| Analog output | Potentiometer |
| Miniature sensor siz | ze |



wireSENSOR MPM/MP/MPW

Robust miniature sensors with aluminum housing

| Measuring ranges (mm) | 50 100 150 250 300 500 1000 | |
|---|--|--|
| Analog output | Potentiometer | |
| Option with wire acceleration up to 100 g | | |
| Option with protection class IP67 | | |



wireSENSOR P60/P96/ P115

Industrial sensors with aluminum housing

| Measuring ranges (mm) | 100 150 300 500 750 1000 1500 2000 2500 3000 4000 5000 7500 10,000 15,000 |
|--------------------------|--|
| Analog outputs | Potentiometer, voltage, current |
| Digital outputs | HTL, TTL, SSI, PB, CO |



wireSENSOR P200

Long-range industrial sensors with aluminum housing

| O | |
|-----------------------|--------------------------|
| Measuring ranges (mm) | 30,000 40,000 50,000 |
| Digital outputs | HTL, TTL, SSI, PB, CO |



wireSENSOR K

Draw-wire sensors for integration & OEM

| Measuring ranges (mm) | 1500 2500 3500 5000 8000 |
|-----------------------|-------------------------------------|
| Analog outputs | Potentiometer, voltage, current |
| Digital outputs | СО |
| Ideal for serial appl | ications |
| Protection class | IP67 / IP69K |

wireSENSOR mechanics

wireSENSOR mechanics are designed in such a way that they ensure easy mounting of an incremental or absolute encoder. Therefore, the user can individually choose the interface, resolution and connection type. Due to the robust housing, the draw-wire mechanisms are ideal for industrial use.

WDS mechanics

Draw-wire sensor mechanics for encoder installation

| Measuring ranges (mm) | 1,500 3,000 5,000 7,500 10,000 15,000 30,000 40,000 50,000 |
|-----------------------|--|
| Housing | Plastics / aluminum |
| Output types | depending on encoder |
| | |



2D/3D Laser profile sensors

with high accuracy and profile frequency

scanCONTROL

- Compact size with integrated evaluation: no external controller required
- High profile resolution for the detection of finest details
- High profile rate for dynamic measurement tasks
- Patented Blue Laser Technology
- Powerful software for parameterization and visualization
- SDKs for integration in individual software environments
- SMART design with integrated evaluation



Laser scanners from Micro-Epsilon are among the highest performing profile sensors with respect to accuracy and measuring rate. They detect, measure and evaluate profiles on different object surfaces without contact. The available models are suitable for numerous industrial applications. The integrated intelligence in their sensor head (scanCONTROL SMART) solves versatile measurement tasks. Models for the customer's own programming are available for system integrators. scanCONTROL profile scanners do not require any external controller, which considerably simplifies the installation effort.


Equipped with powerful processors and highly sensitive optical components, these scanners ensure precise profile measurements on almost any type of surface. While they can be integrated in numerous environments, the laser scanners also impress with their compact design which includes an integrated controller.



Assembly monitoring of battery packs



Gap and flushness measurement on bodywork parts



Quality inspection with 3D printing



scanCONTROL 25xx

Laser scanner for serial applications

| Measuring | z-axis | up to 265 mm |
|-------------------|--------|--------------------|
| range | x-axis | up to 143.5 mm |
| Resolution | x-axis | 640 points/profile |
| Profile frequency | y | up to 2,000 Hz |



scanCONTROL 29xx

Laser scanner with high precision

| Measuring | z-axis | up to 265 mm |
|-----------------|--------|----------------------|
| range | x-axis | up to 143.5 mm |
| Resolution | x-axis | 1,280 points/profile |
| Profile frequer | псу | up to 2,000 Hz |



scanCONTROL 30x2

Powerful 2D/3D laser scanners

| Measuring | z-axis | up to 300 mm |
|-------------------|--------|----------------------|
| range | x-axis | up to 290 mm |
| Resolution | x-axis | 1,024 points/profile |
| Profile frequency | • | up to 10,000 Hz |



scanCONTROL 30x0

High-performance laser scanner

scanCONTROL Configuration Tools

Dynamic tracking of evaluations in the profile

| Measuring range | z-axis | up to 300 mm |
|-------------------|--------|----------------------|
| | x-axis | up to 290 mm |
| Resolution | x-axis | 2,048 points/profile |
| Profile frequency | , | up to 10,000 Hz |

Configuration of different measuring programs by mouse click

Output of measured values across a large number of interfaces

Parameterizing outputs and displaying measured values



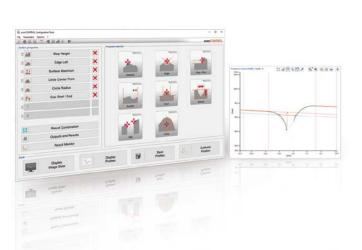
scanCONTROL Software integration

Ethernet GigE Vision

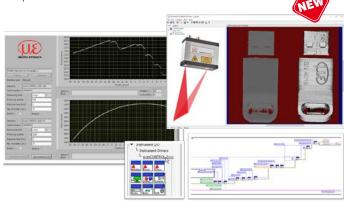
SDK for fast integration in C/C++

(Linux and Windows) or C# (Windows) applications

Example VIs for NI LabVIEW for integration using LLT.DLL or NI İMAQdx








Optical micrometers & fiber optic sensors

optoCONTROL

- Various models for different applications
- Large working distance
- Compact designs with integrated controller
- High accuracy
- Large measuring ranges up to 95 mm
- Detection of edges, gaps, positions and diameters of round objects
- Inspection and detection of position and presence



Optical micrometers are primarily used for production control and quality monitoring, and continuously measure both endless material and single parts. The technologies used are suitable for a wide range of applications. The compact optoCONTROL models are suitable for applications in production lines, as well as for integration in testing machines and automated production systems. The high measuring rates ensure a high and continuous cycle rate in the production process.

All optoCONTROL models work without rotating mirrors and are therefore completely wear-free. The parallel light curtain is created by special optics in the light source. High quality components in the receiving optics, e.g. filters and lenses, enable the high accuracy of the micrometers. This is why optoCONTROL micrometers are particularly suitable for fields where high precision and reliability are required.



Diameter measurement at conical constrictions



Inline contour measurement of turned parts



Diameter measurement of extruded products



optoCONTROL 1200

Compact high-speed micrometer (laser)


| Measuring ranges (mm) | 2 5 10 16 20 30 |
|-----------------------|--------------------------------|
| Linearity | \pm 40 μ m (independent) |
| Resolution | 10 <i>μ</i> m |
| Frequency response | 100 kHz |
| Integrated controller | |



optoCONTROL 2520

Compact laser micrometer (class 1M)

| Measuring range (mm) | 46 95 |
|-------------------------|---------|
| Linearity | ±12 μm |
| Resolution | 1 μm |
| Measuring rate | 2.5 kHz |
| Integrated controller | |



optoCONTROL 2600

High-resolution micrometer (LED)

| 9 | , , |
|----------------------|---------|
| Measuring range (mm) | 40 |
| Linearity | ±3 µm |
| Resolution | 0.1 μm |
| Measuring rate | 2.3 kHz |
| External controller | |

optoCONTROL 2700

High-performance micrometer for the highest demands

| Measuring range (mm) | 40 |
|-----------------------|--------|
| Linearity | ≤ 1 µm |
| Resolution | 10 nm |
| Measuring rate | 5 kHz |
| Integrated controller | |



optoCONTROL CLS1000

Fiber optic sensor for industrial applications

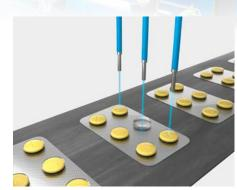
Extremely robust and compact
Numerous fiber optic sensors
Large detection and operating ranges
Extremely high resistance to ambient light
Numerous teach-in modes and output types



Breakage inspection of belt material



Groove detection on the shaft



Packaging control of blisters

High precision 3D measurement & surface inspection



With the surfaceCONTROL, reflectCONTROL and scanCONTROL sensor systems, Micro-Epsilon presents a new generation of 3D sensors which are based on a common software platform. These 3D sensors are used for high-resolution geometry and surface measurements and detect the measuring object by scan or by single snapshot, allowing fast inspection of matt and glossy surfaces. In contrast to conventional 3D systems with 2.5D evaluation, Micro-Epsilon's Valid3D technology enables a complete representation and precise evaluation of the 3D point cloud.


These 3D sensors are used, e.g., for geometric component testing, position determination, presence checks and the measurement of flatness or planarity. Thanks to their high performance, the sensors are used for inline applications, on robots and also for offline inspection.



3D inspection of components



3D shape measurement of wafers



Scan of components before laser cladding



surfaceCONTROL 3D 3200/3500

3D sensor for the inspection of geometry, shape and surfaces

Highest precision in z up to $< 0.4 \,\mu m$

Complete 3D images from 0.2 s

Micrometer-accurate snapshots with large measuring fields

New: for large measuring fields 240 x 150 mm



reflectCONTROL SENSOR

Complete inspection of reflecting and shiny surfaces

Highest z-accuracy < 1 μm

Detection and evaluation of 3D surface data within a few seconds



scanCONTROL 3D

Precise laser line scanners for 3D point clouds Red laser & patented Blue Laser Technology Up to 2048 points per profile Measuring rates up to 10,000 kHz One design for all measuring ranges



surfaceCONTROL 3D 2500

3D inspection of large format surfaces

Large measuring fields

Detecting surface shape defects

Detection and evaluation of 3D surface data within a few seconds



reflectCONTROL Automotive

Fully automatic surface inspection of painted car bodies

Ideal for large-surface and curved objects

Recognition of defects, inclusions, craters etc.



The powerful solution for 3D measurement tasks

The Industrial Performance Unit (IPU) is a powerful computing platform for the efficient commissioning of Micro-Epsilon 3D sensors. The 3DIn-spect software enables the parameter setting of the sensors and the point cloud evaluation. High compatibility to image processing environments is ensured via the GenlCam standard.

Precise color sensors, color measuring systems & LED Analyzers



Color sensors from Micro-Epsilon are used for precise color measurements and color recognition. The sensors measure color values, intensities and functions on different surfaces. As a result, they are used in a variety of applications and stand for high productivity and cost reduction in manufacturing, automation and quality assurance.

colorSENSOR and colorCONTROL sensors are used for numerous measurement tasks. In addition to print mark recognition or batch testing, the sensors are used for measurement tasks that cannot be solved with other measurement processes. For example, the sensors check the presence of transparent coatings or determine the orientation of bottles based on an embossing mark. The MFA LED Analyzer also checks the function, color and intensity of LEDs, lamps or light sources. Thanks to the high accuracy and measuring rate, the range of applications is extremely diverse and can be found in numerous industries.



Checking the identical coloring of attachments in automotive production



Inspection of the interior coating in aluminum cans



Sorting of plastic components (connector colors)

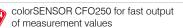


colorSENSOR CFO

Precise True Color Sensors for industry and automation

| Repeatability | $\Delta E \leq 0.3$ |
|-------------------|-----------------------------------|
| Measurement speed | max. 30 kHz |
| Color memory | 320 colors in 254 color groups |
| | |

Numerous sensors for all surfaces





CFS sensors

with integrated optical glass fibers for adaptation to colorSENSOR CFO controller

| Ambient temperature | -40 400 °C |
|---------------------------|------------|
| Working distance | 5 320 mm |
| Measurement spot diameter | 0.8 70 mm |
| | |



colorSENSOR OT-3-LD

Color sensors with fixed lens for large measurement distances

| Repeatability | $\Delta E \leq 0.9$ | |
|---|---------------------|--|
| Switching frequency | max. 35 kHz | |
| Color recognition from a large distance up to 900 m | | |




colorCONTROL MFA

Sensor system for LED tests

Color distinction, intensity tests & function tests of LEDs

Available with either 7, 14, 21 or 28 measurement channels





Inline color measurement of plastic injection-molded parts directly after demolding



Inline color gradient measurement of transparent film and acrylic glasses



Color measurement of continuous strip coating such as aluminum, zinc and paper during production

Non-contact infrared pyrometers

for industrial measurement tasks

thermoMETER

- Infrared pyrometer for non-contact temperature measurement
- Temperature ranges from -50 °C to 1600 °C
- Compact design for non-contact temperature measurement without influencing the object
- Monitoring of hot, fast moving or difficult-to-access objects
- Robust, wear-free and reliable




Infrared pyrometers from Micro-Epsilon determine the object temperature without contact based on the infrared radiation emitted by the object. The thermoMETER series opens up numerous possibilities for measuring and displaying temperature curves in industrial fields of application. As this measurement is a non-contact technology, the pyrometers perform wear-free and can therefore be reliably used over long periods of time. Selectable models and optical systems enable the cameras to be installed in different distances from the surface. This allows for the target to be measured from a safe distance in critical areas of use.

Pioneering infrared technology for industrial applications

thermoMETER pyrometers combine high accuracy with measurements in ambient temperatures of up to 250 °C without cooling. New infrared sensor elements with small dimensions and high sensitivity enable outstanding sensor characteristics with high measurement accuracy and short response time. Temperature sensors are mainly used in machine building, research and development, maintenance and process monitoring.



Temperature measurement in the plastics industry



Temperature measurement in the glass industry



Temperature measurement in the metals industry



thermoMETER CS / CSmicro / CSLaser

Compact, miniature and low cost
Temperature ranges from -50 °C to 1030 °C
Robust, silicon-coated lens
Integrated controller
Scalable analog output: 0 - 10V / 0 - 5V
Ideal for OEM, also available as two-wire

version and high-resolution models



thermoMETER CT / CTfast

Extremely low cost and high accuracy
Temperature ranges from -50 °C to 975 °C
Short response times from 3 ms
Up to 180 °C ambient temperature
without cooling



thermoMETER CTM2/M3

Version for metal production, temperature ranges from 50 °C to 1600 °C

thermoMETER CTM4

Fast measurement of metals and non-metals due to large, short-wave spectral range

thermoMETER CThot

for difficult ambient conditions up to 250 °C ambient temperature without cooling



thermoMETER CTLaser / CTLaserFAST

Precise pyrometer with laser sighting
Temperature ranges from -50 °C to 975 °C
Infrared sensor heads with optical resolution up to 75:1, from a measurement spot of 0.9 mm

Double laser marks the exact spot location from a spot size of 1 mm

Response time from 120 ms



thermoMETER TIM 8

Intelligent spotfinder pyrometer

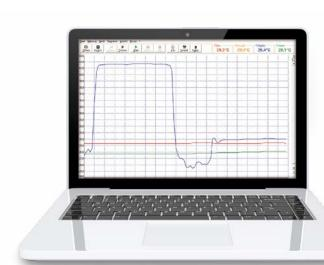
Temperature ranges from -20 °C to 900 °C

Robust and compact pyrometer with motorized focus

Excellent optical resolution

Autonomous operation with automatic spotfinder and direct analog output

For temperature measurements in machine building and in automation



License-free evaluation software

Sensors with digital interfaces include the licensefree compactCONNECT software for easy parameter set up, analysis and documentation purposes of measured temperature values.

Compact thermal imaging cameras

for industrial measurement tasks

thermolMAGER


- Compact thermal imaging cameras for non-contact temperature measurement without affecting the object
- Temperature range from -20 °C to 1900 °C
- Monitoring of hot, fast moving or difficult-to-access objects
- Fast recognition of temperature deviations in power distribution systems, machines and production processes
- Powerful software included in delivery
- Software Developer Kit with examples,C, C++, C# included



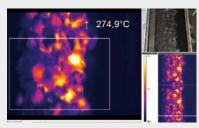
thermolMAGER infrared cameras are designed for industrial use. The cameras impress with their compact design and favorable price/performance ratio. They are available with different wavelengths optimized for different industries. Data is streamed in real time from the camera to the software via a USB interface. The powerful process and analysis software is included and enables the acquisition of thermal images at up to 128 Hz. The data can be stored in an image or video file and viewed and analyzed offline without a camera at a later time. In addition, the software can be used as a runtime application where the user is able to program and configure a custom environment (e.g. multiple monitoring windows, alarms, hot spot localization, line profiles). Advanced interface concepts enable integration into networks and automated systems.



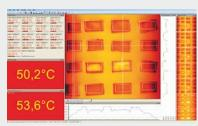
Temperature monitoring in hot rolling mills



Razor-sharp infrared pictures and videos for process optimization



Monitoring a coal conveyor belt



Exact temperature measurement on moving glass surfaces due to line scan feature



Thermal image shots of preforms in PET bottle production



Temperature monitoring in building thermography



thermolMAGER TIM 160S

Temperature ranges: -20 °C to 900 °C (special variant 1500 °C)

Excellent thermal sensitivity (NETD) of 0.08 K

Exchangeable lenses 12°/30°/55°/80° FOV

Real-time thermography with 120 Hz frame rate via USB 2.0 interface

Extremely lightweight (195 g) and robust (IP67) Extremely compact, 45 x 45 x 62 - 77 mm

Analog input and output, trigger interface



thermoIMAGER TIM QVGA/QVGA-HD

Detector with 382 x 288 pixels

Temperature ranges:

-20 °C to 900 °C (special variant 1500 °C)

Excellent thermal sensitivity (NETD) of up to 0.04 K

Exchangeable lenses & industrial accessories

Image recording in real time at 80 Hz

Analog input and output, trigger interface



thermolMAGER TIM 640 VGA

Thermography with VGA resolution 640 x 480 pixels

Temperature ranges:

-20 °C to 900 °C (special variant 1500 °C)

Excellent thermal sensitivity (NETD) of 0.075 K

Radiometric video recording with 32 Hz

Analog input and output, trigger interface



thermoIMAGER TIM M1/TIM M-08

Thermal imaging camera for hot metal surfaces

Temperature ranges: 450 °C to 1900 °C

Excellent thermal sensitivity

(NETD) of <1 K

Optical resolution 764 x 480 pixels

Spectral range 0.92 to 1.1 μ m / 500 to 540 nm



thermolMAGER TIM 40

Compact OEM thermal imaging camera

Optical resolution: 382 x 288 pixels

Temperature ranges: -20 $^{\circ}\text{C}$ to 900 $^{\circ}\text{C}$

Frame rate up to 80 Hz

Excellent optical resolution and distance to spot size ratio up to 300:

distance-to-spot-size-ratio up to 390:1

Lenses with 18°, 29°, 53°, 80° FOV



thermolMAGER Microscope lens

Thermal imager with microscope lens

Measuring ranges:

-20 °C to 100 °C / 0 °C to 250 °C / 150 °C to 900 °C

Excellent thermal sensitivity (NETD)

90 mK or 120 mK

Optical resolution: 382x288 or 640x480 pixels

Smallest spot size: $42 \mu m / 28 \mu m$ Spectral range: 7.5 to $13 \mu m$



thermoIMAGER NetPCQ

Embedded, industrial PC solution with passive cooling for thermolMAGER applications

Supports all thermolMAGER TIM models
Integrated watchdog feature



Cooling Jacket Advanced

Universal cooling housing up to 315 $^{\circ}\text{C}$

Ambient temperatures up to 315 °C

Air/water cooling with integrated air purging and optional protective windows

Modular concept for easy fitting of different cameras and lenses



Innovative sensor technology

for specific applications



As well as standard sensors based on various measuring principles, Micro-Epsilon has developed numerous sensors for special applications, which go beyond pure displacement and position measurements.

These application-specific sensors were developed for special measurement tasks and have proven themselves there many times. These developments incorporate the many years of know-how that Micro-Epsilon has accumulated in the design and application of sensor technology. High performance, precision and reliability at cost-effective OEM conditions are the main focus.



Rotational speed measurement of turbochargers



Measuring the thermal extension of spindles



Inspection of the inner diameter of extruder housings



SGS Spindle Growth System

High temperature range

Sensor system developed for measuring the thermal extension of milling spindles Measuring range 500 μm Resolution 0.5 μm



idiamCONTROL

Non-contact inspection of extruder bores

Non-contact and wear-free measurement technique for all metals without calibration

Exact, non-destructive inspection



DZ140

Sensor for rotational speed measurement during driving operations and tests

Optimized for modern, thin blades made from aluminum or titanium

Speed range from 200 to 400,000 rpm Wide operating temperature range

Large distance between sensor & blade

No rotor modification required



combiSENSOR

One-side thickness measurement of plastic films and coated metals (battery film)

Thickness of the target 40 μm to max. 6 mm


Working distance 2 to 10 mm

Resolution 0.0018 % FSO

Frequency response 1 kHz (-3dB)



Inline yarn thickness measurement




Load detection in washing machines



Non-contact, inline thickness measurement of plastic films

Measuring & inspection systems



Measuring and testing systems from Micro-Epsilon combine sensors, software and mechanics in an integrated overall solution. The systems are used for process monitoring and quality assurance in the production line and impress with high precision and ease of integration. The sensor and software modules used originate from the Micro-Epsilon group, enabling optimum and efficient component matching.

These measuring and inspection systems are integrated into existing or newly designed production lines to carry out fully automatic applications such as thickness measurements, surface inspections and parts classification. The systems are used, for example, in metal rolling mills, battery production, the plastics industry, and in the manufacture of tires and technical rubber.



The appropriate measurement concept depends on the measurement task. In addition to laser, eddy current, profile and capacitive sensors, micrometers and special combination sensors are used. The latter are free of X-rays or isotope radiation and provide highly accurate readings. Signal processing and output can be arranged to suit the application requirements. The measuring systems communicate with existing environments via various interfaces and can therefore also be retrofitted into existing production lines.





thicknessGAUGE.laser

Sensor technology used: Laser triangulation displacement sensors



thicknessGAUGE.confocal

Sensor technology used: Confocal chromatic displacement sensors



thicknessGAUGE C-frame systems

Sensor system for precise inline thickness measurements

For many types of surfaces / materials due to different sensor technologies

Traversing sensors on linear axis Fully automatic calibration

thicknessGAUGE.laser profile Sensor technology used: Blue Laser profile sensors





thicknessGAUGE O.EC

Sensor technology used: combiSENSOR



thicknessGAUGE O.IMS Sensor technology used: white light interferometers

thicknessGAUGE O-frame systems

Sensor system for precise thickness measurements of strip and plate materials

Compact complete solution for inline thickness measurements

Different material widths up to 1,250 mm

Traversing measurement or fixed track measurement



Systems for the preparation area in the rubber and tire production

Profilometer

Color code

Measuring length



Final finishing systems in the rubber and tire production

Tire geometry

Tire marking

Tire identity



Systems for the plastics inspection

C-frames for thickness measurement of flat film

O-frame systems for profile thickness measurement

Reverse-frame systems for the profile measurement of blown films



Systems for metal thickness measurements

For fast and precise measurements on all alloys

Laser sensor technology without isotopes and X-rays

Reliable measurement independent from belt movements, tilt and surface

For cold rolling mills and hot rolling mills



Measuring systems for battery production

High precision thickness measuring system for coated anode and cathode films

Quad measuring system consisting of two robust measuring frames, each containing eight confocal sensors

Robust design with temperature compensation

Measuring range (thickness) <6 mm

System accuracy ±0.3 µm



MICRO-EPSILON Headquarters

Koenigbacher Str. 15 · 94496 Ortenburg / Germany

Tel. +49 (0) 8542 / 168-0 · Fax +49 (0) 8542 / 168-90

info@micro-epsilon.com

www.micro-epsilon.com